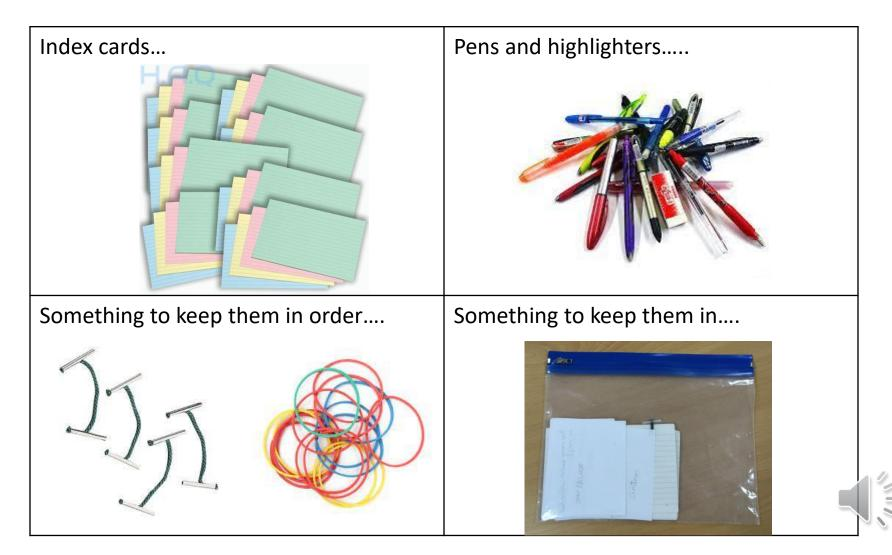
Mr N Booth Leader of History A Guide to Successful Revision Flashcards





To make EFFECTIVE flash cards, you will need...



Why are flashcards useful?

✓ Easy way to record information


✓ Keeps information organised

✓ Use them to test yourself

✓ Great for knowledge retention


What can you put on them?

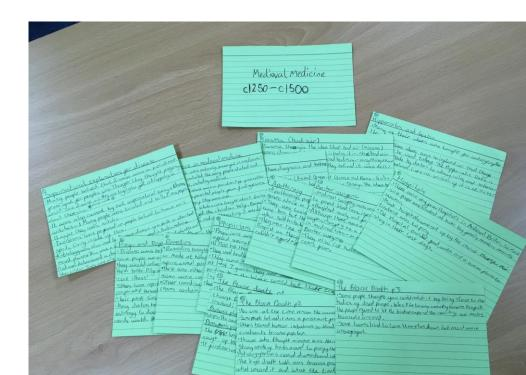
- Important Facts
- Names
- Dates
- Quotes
- Statistics
- Phrases
- Key words
- Questions
- Formulas
- Definitions
- Case studies



Top tip 1:

- Less is more. Don't have too much information on each card
- Include key words and key information highlight/colour
- Break down a topic into a series of cards rather than trying to fit everything on one card!





Top tip 2:

• Add a question to one side and then the answer(s) on the other so you can test yourself.

A Wit was a symptom of the Black Death?	Evelling in the groin, ampit & reck

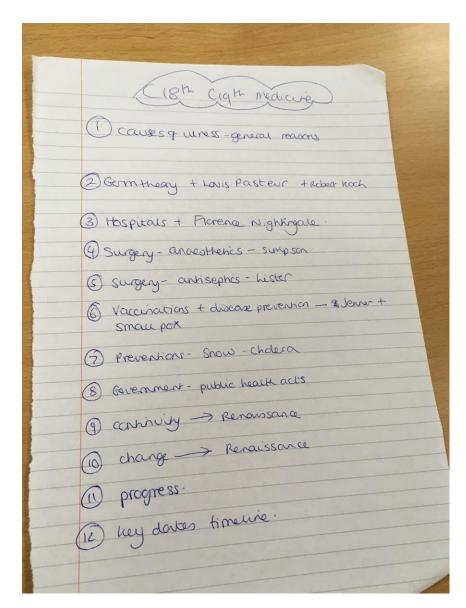
Top tip 3:

• Make them eye catching by using colours, symbols and pictures as well as key words.



How to make flash cards step 1:

- PLAN how many cards you are going to make and what you are going to put on each card.
- This will ensure you cover the whole topic and don't miss anything out!



How to make flash cards step 2:

- Get an index card
- Consider using different colours for different topics





How to make flash cards step 3:

5	
11' accel 1 a	
Hippocrates and Galen	
"Many of their ideas were taught for contract	Eastar
"Many of their ideas were tought for contury they dial,	sofee
15 - authors inder and a but a l'un 14	
some of which lavers were so influent in that the	up
Poplicial to be used todach the Higgs is a	
continue a a croi carely. The inportance Date	615
Some of them ideas were soinghuertian that the continued to be used today. The Hippocratic cat the promis made by doctors to obary rules and a	aluna
i ul i u u u u u u u u u u u u u u u u u	10 m
in these projectional lives - a version of it is still	11USA
today	
unig	a los son
	-
	and the second second
	100

Use your notes, textbooks and revision guides to make your cards

Remember:

- Don't have too much information on one card
- Make sure you put a question/heading on one side and then the information on another
- Make sure you follow your plan so you include everything for each topic

And finally...once you have made the flashcards

- Put them in order and use a treasury tag/elastic band/paper clip to keep them organised
- Keep them in a folder so you don't lose them!





Watch this clip for more great ways to use flashcards when revising!



How To Memorise Using Flashcards | How You've Been Using Flashcards Wrong

